




(31 October 2021)



FUND FEATURES: (Data as on 31st

October'21)

Category: Aggressive Hybrid Monthly Avg AUM: ₹600.70 Crores Inception Date: 30th December 2016

Fund Manager: Equity Portion: Mr. Anoop Bhaskar **Debt Portion:** Mr. Harshal Joshi (w.e.f. 28th July 2021)

Other Parameters:

Beta: 1.10

R Squared: 0.93

Standard Deviation (Annualized):

17.32%

Modified Duration: 1.47 years* Average Maturity: 1.72 years* Macaulay Duration: 1.52 years* Yield to Maturity: 4.44%* *Of Debt Allocation Only

Asset allocation: Equity: 78.30% Debt: 21.70%

Benchmark: 65% S&P BSE 200 TRI + 35% NIFTY AAA Short Duration Bond

Index^{\$} (w.e.f 11/11/2019)

Minimum Investment Amount: ₹5,000/-

and any amount thereafter

Exit Load: 10% of investment: Nil

Remaining investment: 1% if redeemed / switched out within 1 year from the date of allotment.

SIP Frequency: Monthly (Investor may choose any day of the month except 29th, 30th and 31st as the date of instalment.)

Options Available: Growth & IDCW[®] (Payout, Reinvestment & Sweep facility)

PLAN	IDCW@ RECORD DATE	₹/UNIT	NAV
	23-Sept-21	0.15	15.6300
REGULAR	09-Feb-18	0.20	10.6427
	13-Nov-17	0.20	10.7448
	23-Sept-21	0.15	16.8200
DIRECT	09-Feb-18	0.20	10.8951
	13-Nov-17	0.20	10.9386

Face Value per Unit (in ₹) is 10

Income Distribution cum capital withdrawal is not guaranteed and past performance may or may not be sustained in future. Pursuant to payment of Income Distribution cum capital withdrawal, the NAV of the scheme would fall to the extent of payout and statutory levy (as applicable).

IDFC HYBRID EQUITY FUND

An open ended hybrid scheme investing predominantly in equity and equity related instruments

IDFC Hybrid Equity Fund provides a combination of equity (between 65% and 80%) and debt (between 20% and 35%) so as to provide both relative stability of returns and potential of growth. Both equity and fixed income portions are actively managed.

PORTFOLIO

PORTFOLIO	(3100	tobel 2021)
Name of the Instrument	Ratings / Industry	% to NAV
Equity and Equity related Instruments		78.30%
Banks		17.58%
ICICI Bank		6.31%
HDFC Bank		5.01%
State Bank of India		3.14%
Axis Bank		2.22%
IndusInd Bank		0.91%
Software		12.28%
Infosys		5.58%
HCL Technologies		3.16%
Mastek		2.30%
Zensar Technologies		1.24%
Consumer Non Durables		10.60%
Radico Khaitan		3.27%
Tata Consumer Products		3.08%
Nestle India		2.01%
United Spirits		1.27%
Godrej Consumer Products		0.97%
Pharmaceuticals		9.81%
Laurus Labs		3.03%
Gland Pharma		2.08%
Sun Pharmaceutical Industries		1.81%
IPCA Laboratories		1.77%
Cipla		1.13%
Auto		5.92%
Tata Motors		3.12%
Mahindra & Mahindra		1.46%
Maruti Suzuki India		1.34%
Construction Project		4.13%
Larsen & Toubro		4.13%
Cement & Cement Products		3.47%
UltraTech Cement		1.42%
The Ramco Cements		1.11%
Nuvoco Vistas Corporation		0.94%
Telecom - Services		2.75%
Bharti Airtel		2.75%
Chemicals		2.43%
Deepak Nitrite		2.43%
Petroleum Products		2.25%
Reliance Industries		2.25%
Retailing		1.72%
Avenue Supermarts		1.72%

⁸CRISIL Balanced Fund Aggressive Index has been renamed as CRISIL Hybrid 35+65 - Aggressive Index w.e.f. February 2018

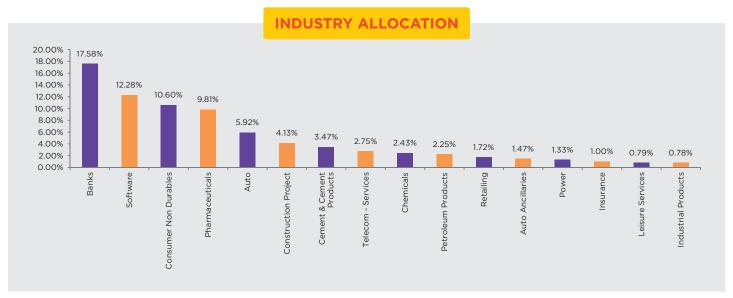
@Income Distribution cum capital withdrawal

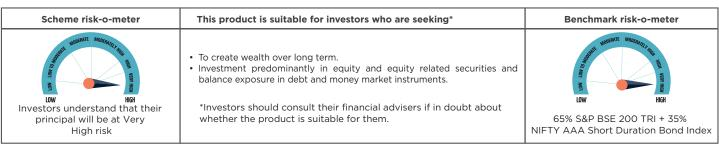
IDFC Hybrid Equity Fund was being managed by Mr. Anurag Mittal upto 14th October 2021.



PORTFOLIO	(31 Oc	(31 October 2021)	
Name of the Instrument	Ratings / Industry	% to NAV	
Auto Ancillaries		1.47%	
MRF		1.47%	
Power		1.33%	
Kalpataru Power Transmission		1.33%	
Insurance		1.00%	
SBI Life Insurance Company		1.00%	
Leisure Services		0.79%	
Taj GVK Hotels & Resorts		0.79%	
Industrial Products		0.78%	
Bharat Forge		0.78%	
Government Bond		7.57%	
7.32% - 2024 G-Sec	SOV	3.55%	
5.63% - 2026 G-Sec	SOV	1.68%	
6.79% - 2027 G-Sec	SOV	1.05%	
8.24% - 2027 G-Sec	SOV	0.93%	
7.17% - 2028 G-Sec	SOV	0.35%	
6.84% - 2022 G-Sec	SOV	0.02%	
Corporate Bond		4.50%	
LIC Housing Finance	AAA	2.02%	
Power Finance Corporation	AAA	1.09%	
HDFC	AAA	0.85%	
NABARD	AAA	0.53%	
State Government Bond		0.07%	
9.13% Gujarat SDL - 2022	SOV	0.07%	
Net Cash and Cash Equivalent		9.56%	







MUTUAL FUND INVESTMENTS ARE SUBJECT TO MARKET RISKS, READ ALL SCHEME RELATED DOCUMENTS CAREFULLY.



Grand Total







100.00%

